

#### 90W Desktop Adapter Series



#### **Features**

- US DoE Level VI Efficiency Compliance
- CoC Tier 2 Compliance
- OVP, OCP, SCP, OTP Protections
- Class B EMI
- Operating Altitude to 5,000 Meters

#### **Applications**

- Networking Device
- Monitor
- Notebook
- Industrial Equipment

#### Description

The single output 12VDC to 54VDC AA90x series AC/DC desktop adapters provide an output of 90 watts. Utilizing a 1,200mm to 1,500mm long output cable, the highly efficient power supplies feature an IEC 60320 C14 inlet as standard, are available with an IEC 60320 C8 inlet as special order and comply with the more demanding Level VII efficiency and no-load limits proposed by the US Department of Energy in February 2023 as well as those for Europe's voluntary Code of Conduct Version 5 Tier 2.

Approved for operation to +40 degrees C without derating and up to 5,000 meters altitude, the AA90x series power adapter meets ± 8kV contact discharge and ± 15kV air discharge ESD levels and Class B emissions limits and has UL, CE, UKCA, FCC, CAN ICES-3(B), and NRCan compliance approvals. The cost-effective, high-performance adapter is suitable for use in a wide range of consumer, enterprise, and industrial applications.



Model		AA90W-120B-R <sup>2</sup>	AA90U-120B-R	
	DC Output Voltage	12.0V		
	Max Current	7.5A		
Output	Output Power	90.0W		
	Regulation	± 5%		
	Ripple & Noise P-P(max) <sup>3</sup>	120mV		
	AC Input Voltage Range	90 to 2	264VAC	
	AC Input Voltage Rating	100 VAC to 240VAC		
	AC Input Frequency	47 to 63Hz		
	Inrush Current	200A @ 240V	/AC Max Load	
	Power Factor	>0.95 @ 120 VAC; >0.9	00 @ 240 VAC Full Load	
Input	No Load Power Consumption at 115VAC Input	≤ 0.0	075W	
	No Load Power Consumption at 230VAC Input	≤ 0.0	)75W	
	115VAC Average Efficiency⁴	≥ 8	9%	
	230VAC Average Efficiency <sup>4</sup>	≥ 8	9%	
	230VAC 10% Load Efficiency <sup>4</sup>	≥ 7	79%	
	Leakage Current	0.25mA max. @254vac, 50Hz	3.5mA max. @254vac, 50Hz	
	Over-Voltage	16V max., Auto-recovery		
<b>.</b>	Short Circuit	Auto-re	ecovery	
Protection	Over-Current	10.5A max., Auto-recovery		
	Over-Temperature	Auto-recovery		
	Operating Temperature <sup>5</sup>	-10°C to +70°C (derate above +40°C)		
Environmental	Operating Humidity	5% to 90% RH max		
	Operating Altitude	Up to 5000m		
	Dielectric Withstand (HI-POT)	Primary to Secondary: 3000VAC or 4242Vdc for 1min, 10mA		
	Insulation Resistance	Primary to Secondary: >7M ohm for 500VDC		
Cafatuand	Standards	IEC 62368-1, UL 62368-1 3 <sup>rd</sup> Edition		
Safety and EMC Standards	EMI Emissions	EN55032 Class B, FCC Class B, CAN ICES-003(B)/NMB-003(B) Conducted and Radiated		
Otaridards	Harmonic Current Emissions	IEC 61	000-3-2	
	Immunity	EN 55035/CISPR 35: IEC 61000-4-2 (+/- 15kV air, +/- 8kV contact IEC 61000-4-3, IEC 61000-4-4, IEC 61000-4-5 (+/- 12kV L-L, 2kV L-L)		
	Dimensions (L x W x H)	IEC 61000-4-6, IEC 61000-4-8, IEC 61000-4-11  141.5mm (5.57in) x 62.5mm (2.46in) x 33mm (1.30in)		
	Cable Length	1200mm 16AWG		
Mechanical	Output Connector	2.1mm x 5.5mm x 9.5mm barrel		
	Input Connector	IEC 60320 C8	IEC 60320 C14	
Notes	<ol><li>Special order model. Minimum ord</li></ol>	lloscope, add a 0.1µF multilayer Cap. and Low ESI ıll load).		



	Model	AA90W-190B-R <sup>2</sup>	AA90U-190B-R	
DC Output Voltage		19.0V		
Output	Max Current	4.74A		
	Output Power	90.06W		
	Regulation	± 5%		
	Ripple & Noise P-P(max) <sup>3</sup>	190mV		
	AC Input Voltage Range	90 to 264VAC		
	AC Input Voltage Rating	100 VAC to 240VAC		
	AC Input Frequency	47 to	63Hz	
	Inrush Current	200A @ 240V/	AC Max. Load	
	Power Factor	>0.95 @ 120 VAC; >0.9	0 @ 240 VAC Full Load	
Input	No Load Power Consumption at 115VAC Input	≤ 0.0	75W	
	No Load Power Consumption at 230VAC Input	≤ 0.0	75W	
	115VAC Average Efficiency⁴	≥ 8	9%	
	230VAC Average Efficiency <sup>4</sup>	≥ 89	9%	
	230VAC 10% Load Efficiency⁴	≥ 75	9%	
	Leakage Current	0.25mA max@254vac, 50Hz	3.5mA max. @254vac, 50Hz	
	Over-Voltage	25V max., A	uto-recovery	
Protection	Short Circuit	Auto-recovery		
Protection	Over-Current	6.6A max., Auto-recovery		
	Over-Temperature	Auto-recovery		
	Operating Temperature <sup>5</sup>	-10°C to +70°C (derate above +40°C)		
Environmental	Operating Humidity	5% to 90% RH max		
	Operating Altitude	Up to 5000m		
	Dielectric Withstand (HI-POT)	Primary to Secondary: 3000VAC or 4242Vdc for 1min, 10mA		
	Insulation Resistance	Primary to Secondary:	>7M ohm for 500VDC	
Safety and	Standards	IEC 62368-1, UL 6		
EMC Standards	EMI Emissions	EN55032 Class B, FCC Class B, CAN ICES-003(B)/NMB-003(B) Conducted and Radiated		
	Harmonic Current Emissions	IEC 610		
	Immunity	EN 55035/CISPR 35: IEC 61000-4-2 (+/- 15kV air, +/- 8kV contact) IEC 61000-4-3, IEC 61000-4-4, IEC 61000-4-5 (+/- 1kV L-L, 2kV L-C) IEC 61000-4-6, IEC 61000-4-8, IEC 61000-4-11		
	Dimensions (L x W x H)	141.5mm (5.57in) x 62.5mm (2.46in) x 33mm (1.30in)		
Mechanical	Cable Length	1200mm 16AWG		
wechanical	Output Connector	2.1mm x 5.5mm x 9.5mm barrel		
	Input Connector	IEC 60320 C8 IEC 60320 C14		
Notes	<ol><li>Special order model. Minimum ord</li></ol>	cilloscope, add a 0.1µF multilayer Cap. and Low ESR Electrolytic Cap. (10µF) at output connector full load).		



	Model	AA90W-240B-R <sup>2</sup>	AA90U-240B-R	
DC Output Voltage		24.0V		
Output	Max Current	3.75A		
	Output Power	90.0W		
	Regulation	± 5%		
	Ripple & Noise P-P(max) <sup>3</sup>	240mV		
	AC Input Voltage Range	90 to 264VAC		
	AC Input Voltage Rating	100 VAC to 240VAC		
	AC Input Frequency	47 to	63Hz	
	Inrush Current	200A @ 240V	AC max Load	
	Power Factor	>0.95 @ 120 VAC; >0.90	0 @ 240 VAC Full Load	
Input	No Load Power Consumption at 115VAC Input	≤ 0.0	75W	
	No Load Power Consumption at 230VAC Input	≤ 0.0	75W	
	115VAC Average Efficiency <sup>4</sup>	≥ 89	9%	
	230VAC Average Efficiency <sup>4</sup>	≥ 89	9%	
	230VAC 10% Load Efficiency <sup>4</sup>	≥ 79	9%	
	Leakage Current	0.25mA max. @254vac, 50Hz	3.5mA max. @254vac, 50Hz	
	Over-Voltage	35V max., Aı	uto-recovery	
Protection	Short Circuit	Auto-recovery		
Trotection	Over-Current	5.3A max., Auto-recovery		
	Over-Temperature	Auto-recovery		
	Operating Temperature <sup>5</sup>	-10°C to +70°C (derate above +40°C)		
Environmental	Operating Humidity	5% to 90% RH max		
	Operating Altitude	Up to 5000m		
	Dielectric Withstand (HI-POT)	Primary to Secondary: 3000VAC or 4242Vdc for 1min, 10mA		
	Insulation Resistance	Primary to Secondary: >7M ohm for 500VDC		
Safety and	Standards	IEC 62368-1, UL 62368-1 3 <sup>rd</sup> Edition		
EMC Standards	EMI Emissions	EN55032 Class B, FCC Class B, CAN ICES-003(B)/NMB-003(B) Conducted and Radiated		
	Harmonic Current Emissions	IEC 610	000-3-2	
	Immunity	EN 55035/CISPR 35: IEC 61000-4-2 (+/- 15kV air, +/- 8kV contact IEC 61000-4-3, IEC 61000-4-4, IEC 61000-4-5 (+/- 1kV L-L, 2kV L-C 1EC 61000-4-6, IEC 61000-4-8, IEC 61000-4-11		
	Dimensions (L x W x H)	141.5mm (5.57in) x 62.5mm (2.46in) x 33mm (1.30in)		
Machanisal	Cable Length	1500mm 18AWG		
Mechanical	Output Connector	2.1mm x 5.5mm x 9.5mm barrel		
	Input Connector	IEC 60320 C8 IEC 60320 C14		
Notes	<ol><li>Special order model. Minimum or</li></ol>	cilloscope, add a 0.1µF multilayer Cap. and Low ESR Electrolytic Cap. (10µF) at output connector full load).		



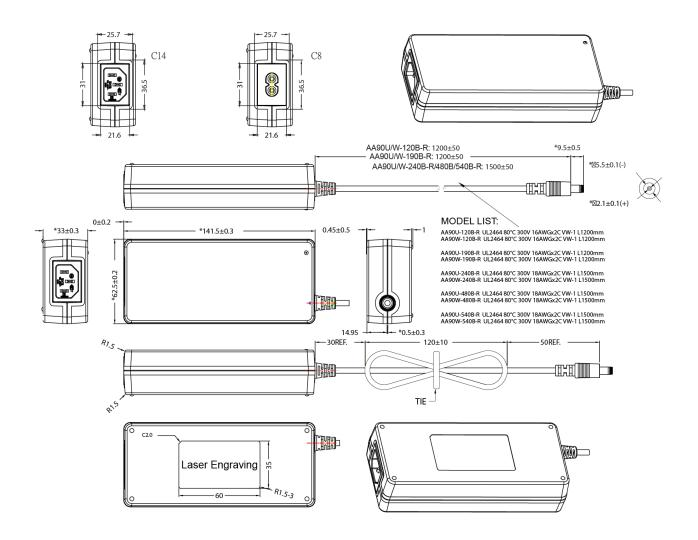
	Model	AA90W-480B-R <sup>2</sup>	AA90U-480B-R	
	DC Output Voltage	48.0V		
Output	Max Current	1.875A		
	Output Power	90.0W		
	Regulation	± 5%		
	Ripple & Noise P-P(max) <sup>3</sup>	480mV		
	AC Input Voltage Range	90 to 264VAC		
	AC Input Voltage Rating	100 VAC to 240VAC		
	AC Input Frequency	47 to 63Hz		
	Inrush Current	200A @ 240V	AC max Load	
	Power Factor	>0.95 @ 120 VAC; >0.96	0 @ 240 VAC Full Load	
Input	No Load Power Consumption at 115VAC Input	≤ 0.0	75W	
·	No Load Power Consumption at 230VAC Input	≤ 0.0	75W	
	115VAC Average Efficiency⁴	≥ 89	9%	
	230VAC Average Efficiency <sup>4</sup>	≥ 89	9%	
	230VAC 10% Load Efficiency <sup>4</sup>	≥ 79	9%	
	Leakage Current	0.25mA max. @254vac, 50Hz	3.5mA max. @254vac, 50Hz	
	Over-Voltage	60V max., Ai	uto-recovery	
Protection	Short Circuit	Auto-recovery		
Trotection	Over-Current	2.7A max., Auto-recovery		
	Over-Temperature	Auto-recovery		
	Operating Temperature⁵	-10°C to +70°C (derate above +40°C)		
Environmental	Operating Humidity	5% to 90% RH max		
	Operating Altitude	Up to 5000m		
	Dielectric Withstand (HI-POT)	Primary to Secondary: 3000VAC or 4242Vdc for 1min, 10mA		
	Insulation Resistance	Primary to Secondary: >7M ohm for 500VDC		
Safety and	Standards	IEC 62368-1, UL 62368-1 3 <sup>rd</sup> Edition		
EMC Standards	EMI Emissions	EN55032 Class B, FCC Class B, CAN ICES-003(B)/NMB-003(B) Conducted and Radiated		
	Harmonic Current Emissions	IEC 610	000-3-2	
	Immunity	EN 55035/CISPR 35: IEC 61000-4-2 (+/- 15kV air, +/- 8kV contaction in the first state of		
	Dimensions (L x W x H)	141.5mm (5.57in) x 62.5mm (2.46in) x 33mm (1.30in)		
Maakautaat	Cable Length	1500mm AWG		
Mechanical	Output Connector	2.1mm x 5.5mm x 9.5mm barrel		
	Input Connector	IEC 60320 C8 IEC 60320 C14		
Notes	<ol><li>Special order model. Minimum ord</li></ol>	cilloscope, add a 0.1µF multilayer Cap. and Low ESR Electrolytic Cap. (10µF) at output connector full load).		



Model		AA90W-540B-R <sup>2</sup> AA90U-540B-R		
DC Output Voltage		54.0V		
Output	Max Current	1.67A		
	Output Power	90.18W		
	Regulation	± 5%		
	Ripple & Noise P-P(max) <sup>3</sup>	540mV		
	AC Input Voltage Range	90 to 264VAC		
	AC Input Voltage Rating	100 VAC to 240VAC		
	AC Input Frequency	47 to	63Hz	
	Inrush Current	200A @ 240V	'AC max Load	
	Power Factor	>0.95 @ 120 VAC; >0.9	0 @ 240 VAC Full Load	
Input	No Load Power Consumption at 115VAC Input	≤ 0.0	75W	
	No Load Power Consumption at 230VAC Input	≤ 0.0	75W	
	115VAC Average Efficiency⁴	≥8	9%	
	230VAC Average Efficiency <sup>4</sup>	≥8	9%	
	230VAC 10% Load Efficiency <sup>4</sup>	≥7	9%	
	Leakage Current	0.25mA max. @254vac, 50Hz	3.5mA max. @254vac, 50Hz	
	Over-Voltage	60V max., A	uto-recovery	
Protection	Short Circuit	Auto-recovery		
Trotection	Over-Current	2.4A max., Auto-recovery		
	Over-Temperature	Auto-recovery		
	Operating Temperature 5	-10°C to +70°C (derate above +40°C)		
Environmental	Operating Humidity	5% to 90% RH max		
	Operating Altitude	Up to s	5000m	
	Dielectric Withstand (HI-POT)	Primary to Secondary: 3000VAC or 4242Vdc for 1min, 10mA		
	Insulation Resistance	Primary to Secondary: >7M ohm for 500VDC		
Safety and	Standards	IEC 62368-1, UL 62368-1 3 <sup>rd</sup> Edition		
EMC Standards	EMI Emissions	EN55032 Class B, FCC Class B, CAN ICES-003(B)/NMB-003(B) Conducted and Radiated		
	Harmonic Current Emissions	IEC 610	000-3-2	
	Immunity	EN 55035/CISPR 35: IEC 61000-4-2 (+/- 15kV air, +/- 8kV contac IEC 61000-4-3, IEC 61000-4-4, IEC 61000-4-5 (+/- 1kV L-L, 2kV L- IEC 61000-4-6, IEC 61000-4-8, IEC 61000-4-11		
	Dimensions (L x W x H)	141.5mm (5.57in) x 62.5mr	m (2.46in) x 33mm (1.30in)	
Moohoniasi	Cable Length	1500mm AWG		
Mechanical	Output Connector	2.1mm x 5.5mm x 9.5mm barrel		
	Input Connector	IEC 60320 C8 IEC 60320 C14		
Notes	<ol><li>Special order model. Minimum qu</li></ol>	cilloscope, add a 0.1µF multilayer Cap. and Low ESR Electrolytic Cap. (10µF) at output connector full load).		

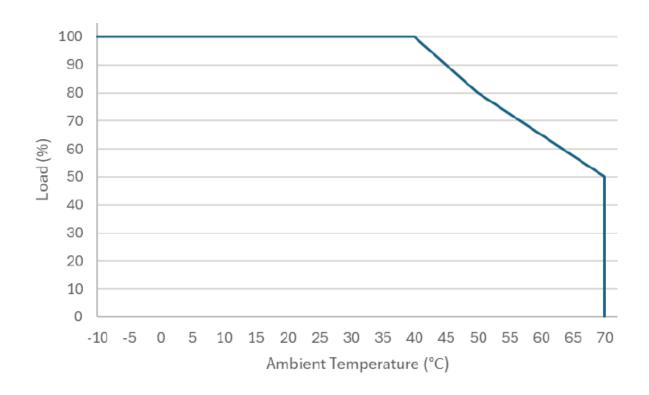


### Outline Drawing (mm)



# **PHIHONG**

#### **Derating Curve**





# Supplier's Declaration of Conformity 47 CFR § 2.1077 Compliance Information

#### **MODELS**

AA90W-120B-R, AA90U-120B-R, AA90W-190B-R, AA90U-190B-R, AA90W-240B-R, AA90U-240B-R, AA90W-480B-R, AA90U-480B-R, AA90W-540B-R, AA90U-540B-R

Phihong USA Corporation 47800 Fremont Boulevard Fremont, CA 94538 Telephone: (510) 445-0100

www.phihong.com

This device complies with part 15 of the FCC Rules. Operation is subject to the following two conditions: (1) This device may not cause harmful interference, and (2) this device must accept any interference received, including interference that may cause undesired operation.

## **AA90W Series Line Cords**



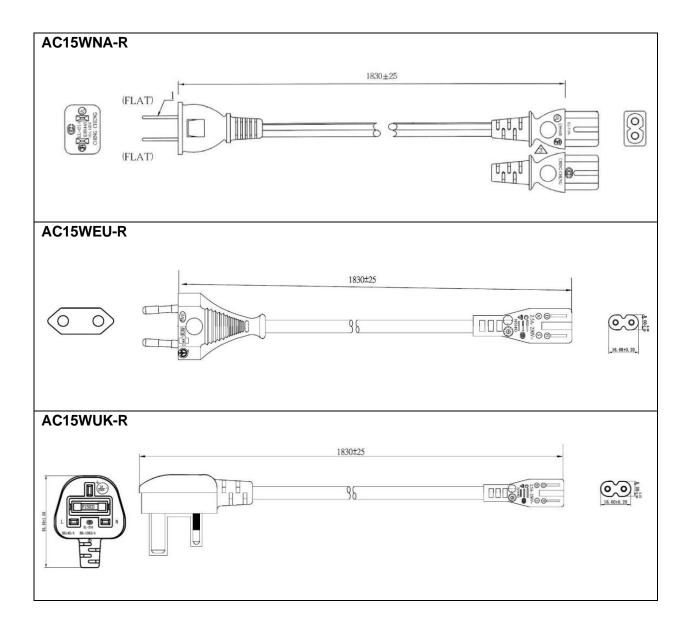
## Sold Separately

М	odel	AC15WNA-R	AC15WEU-R	AC15WUK-R
	Plug Type	North America NEMA 1-15P	Continental Europe CEE 7XVI	United Kingdom BS 1363
	Connector	IEC320 C7	IEC320 C7	IEC320 C7
	Wire Size	18 AWG	0.75mm	0.75mm
Specifications	Temperature	60°C	60°C	60 °C
	Amperage Rating	7A	2.5A	2.5A
	Voltage Rating	125V	250V	250V
	Cable Length	1830mm	1830mm	1830mm
Safety Approvals		CSA; UL	CEBEC; DEMKO; DVE; FIMKO; GOST; IMQ; KEMA; NEMKO; NF; OVE; SEMKO; SEV	BSI; Safety Mark
Photos				

## **AA90W Series Line Cords**



### Outline Drawing (mm)



## **AA90U Series Line Cords**



# Sold Separately

Model		AC30UNA-R	AC30UEU-R	AC30UUK-R
	Plug Type	North America NEMA 5-15P	Continental Europe CEE 7VIII	United Kingdom BS 1363
	Connector	IEC320 C13	IEC320 C13	IEC320 C13
	Wire Size	18 AWG	0.75mm	1.0mm
Specifications	Temperature	60°C	60°C	70 °C
	Amperage Rating	10A	6A	10A
	Voltage Rating	125V	250V	250V
	Cable Length	1830mm	1830mm	2500mm
Safety Approvals		CSA; UL	CEBEC; DEMKO; DVE; FIMKO; GOST; IMQ; KEMA; NEMKO; NF; OVE; SEMKO	BSI; Safety Mark
Photos				

### **AA90U Series Line Cords**



### Outline Drawing (mm)

