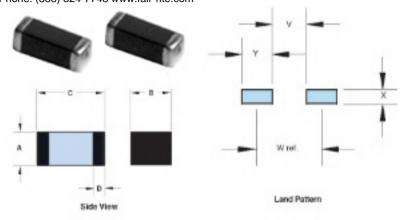


Fair-Rite Products Corp. PO Box J.One Commercial Row, Wallkill, NY 12589-0288 Phone: (888) 324-7748 www.fair-rite.com



Fair-Rite Product's Catalog Part Data Sheet, 2508053017Y0

Printed: 2013-07-03







Part Number: 2508053017Y0

Frequency Range: Low Current

Description: MULTI-LAYER CHIP BEAD

Application: Suppression Components

Where Used: Board Component

Part Type: Chip Beads


## **Mechanical Specifications**

Weight: .010 (g)

## Part Type Information

Fair-Rite offers a broad selection of cost effective multi-layer chip beads to suppress conducted EMI signals. Chip beads can be used in an array of devices such as cellular phones, computers, laptops, pagers, etc. The small package sizes accommodate automated placements and allow for a dense packaging of circuit boards. Chip beads are 100% tested for impedance and dc resistance. They are available in standard, high and GHz signal speeds. The multi-layer chip beads are organized by increasing package size and current carrying capacity.

- -All multi-layer chip beads are supplied taped and reeled, if required bulk packed chip beads can be provided.
- -The impedance values listed are typical values. The nominal impedance with a  $\pm$  25% tolerance is specified for the + marked 100 MHz. Chip beads are measured for impedance on the HP 4291A and fixture HP 16192A.
- -Chip beads have plated contacts, 100% tin over a nickel undercoating. They can accommodate both reflow and wave soldering technologies.
- -The suggested land patterns are in accordance to the latest revision of IPC-7351.
- -Recommended storage and operating temperature range is -55°C to 125°C.
- -Our 'Chip Bead Kit' (part number 0199000018) is available for prototype evaluation.



Fair-Rite Products Corp. PO Box J,One Commercial Row, Wallkill, NY 12589-0288 Phone: (888) 324-7748 www.fair-rite.com

Fair-Rite Product's Catalog Part Data Sheet, 2508053017Y0 Printed: 2013-07-03









## **Mechanical Specifications**

Dim	mm	mm	nominal	inch
		tol	inch	misc.
Α	0.90	±0.20	0.035	-
В	1.25	±0.20	0.049	-
С	2.00	±0.20	0.079	-
D	0.50	±0.30	0.020	-
Е	-	-	-	-
F	-	-	-	-
G	-	-	-	-
Н	-		-	-
J	-		-	-
K	-	-	-	-

## **Electrical Specifications**

Typical Impedance ( $\Omega$ )		
50 MHz	216	
100 MHz+	300 ±25%	
500 MHz	161	
1000 MHz+	-	

Electrical Properties		
Signal Speed	Standard	
Max DCR (Ω)	0.25	
Max Current (mA)	300	

## **Land Patterns**

V	W	X	Υ	Z
0.600	1.900	1.500	1.300	-
0.024	0.075	0.059	0.051	

## Winding Information

Turns	Wire	1st Wire	2nd Wire
Tested	Size	Length	Length
-	-	-	-

## **Reel Information**

	Tape Width	Pitch	Parts 7 "	Parts 13 "	Parts 14 "
	mm	mm	Reel	Reel	Reel
ſ	8	4	4000	10000	-

# Package Size

Pkg Size	
0805	
(2012)	

#### Connector Plate

# Holes	# Rows
-	-

#### Legend

+ Test frequency

Preferred parts, the suggested choice for new designs, have shorter lead times and are more readily available.

The column H(Oe) gives for each bead the calculated dc bias field in oersted for 1 turn and 1 ampere direct current. The actual dc H field in the application is this value of H times the actual NI (ampere-turn) product. For the effect of the dc bias on the impedance of the bead material, see figures 18-23 in the application note How to choose Ferrite Components for EMI Suppression.

A ½ turn is defined as a single pass through a hole.

∠I/A - Core Constant

 $A_{l}$  - Inductance Factor  $\binom{L}{N2}$ 


A<sub>e</sub>: Effective Cross-Sectional Area

I e: Effective Path Length

Ve: Effective Core Volume

NI - Value of dc Ampere-turns

N/AWG - Number of Turns/Wire Size for Test Coil



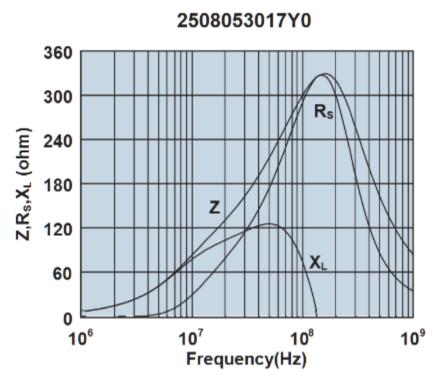
Fair-Rite Products Corp. PO Box J,One Commercial Row, Wallkill, NY 12589-0288 Phone: (888) 324-7748 www.fair-rite.com

Fair-Rite Product's Catalog Part Data Sheet, 2508053017Y0 Printed: 2013-07-03

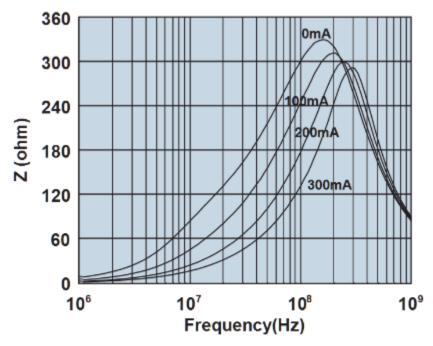








Impedance, reactance, and resistance vs. frequency.



Impedance vs. frequency with dc bias.

# **Mouser Electronics**

**Authorized Distributor** 

Click to View Pricing, Inventory, Delivery & Lifecycle Information:

Fair-Rite: 2508053017Y0