## **SIEMENS**

## **Data sheet**

## 3SU1150-4BF11-1FA0



RONIS key-operated switch, 22 mm, round, metal, shiny, lock number SB30, with 2 keys, 2 switch positions O-I, latching, actuating angle 90°, 10:30h/13:30h, key removal O+I, with holder, 1 NO+1 NC, screw terminal, possible special locks: SB31, 421, 455

product brand name	SIRIUS ACT
product brand name	
product designation  design of the product	Key-operated switches  Complete unit
	3SU1
product type designation	
product line	Metal, shiny, 22 mm
manufacturer's article number	0014050 05000 0440
of included key	3SU1950-0FB80-0AA0
of supplied contact module	3SU1400-1AA10-1FA0
<ul> <li>of supplied contact module at position 1</li> </ul>	3SU1400-1AA10-1FA0
<ul> <li>of the supplied holder</li> </ul>	<u>3SU1550-0AA10-0AA0</u>
of the supplied actuator	<u>3SU1050-4BF11-0AA0</u>
Enclosure	
shape of the enclosure front	round
number of command points	1
Actuator	
principle of operation of the actuating element	latching, 90° (10:30 h/13:30 h)
product extension optional light source	No
color of the actuating element	silver
material of the actuating element	metal
shape of the actuating element	Key
outer diameter of the actuating element	29.5 mm
number of contact modules	1
number of switching positions	2
switch position for key distraction	O+I
actuating angle	
• clockwise	90°
lock make	RONIS
key number	SB30
Front ring	
product component front ring	Yes
design of the front ring	Standard
material of the front ring	Metal, high gloss
color of the front ring	silver
Holder	
material of the holder	Metal
General technical data	
product function positive opening	Yes
product component light source	No
insulation voltage rated value	500 V
degree of pollution	3

time of voltage of the energian voltage	ACIDO	
type of voltage of the operating voltage	AC/DC	
surge voltage resistance rated value	6 kV	
protection class IP	IP66, IP67, IP69(IP69K)	
of the terminal	IP20, clamping screw tightened	
degree of protection NEMA rating	1, 2, 3, 3R, 4, 4X, 12, 13	
shock resistance		
according to IEC 60068-2-27	sinusoidal half-wave 15g / 11 ms	
vibration resistance		
according to IEC 60068-2-6	10 500 Hz: 5g	
operating frequency maximum	1 800 1/h	
mechanical service life (operating cycles) typical	300 000	
electrical endurance (operating cycles) typical	10 000 000	
thermal current	10 A	
reference code according to IEC 81346-2	S	
continuous current of the C characteristic MCB	10 A; for a short-circuit current smaller than 400 A	
continuous current of the quick DIAZED fuse link	10 A	
continuous current of the DIAZED fuse link gG	10 A	
Substance Prohibitance (Date)	10/01/2014	
operating voltage		
rated value	5 500 V	
• at AC		
— at 50 Hz rated value	5 500 V	
— at 60 Hz rated value	5 500 V	
at DC rated value	5 500 V	
Power Electronics		
contact reliability	One maloperation per 100 million (17 V, 5 mA), one ma	loneration per 10 million
oontage ronasmey	(5 V, 1 mA)	operation per reminen
Auxiliary circuit		
design of the contact of auxiliary contacts	Silver alloy	
number of NC contacts for auxiliary contacts	1	
number of NO contacts for auxiliary contacts	1	
Connections/ Terminals		
type of electrical connection		
<ul> <li>of modules and accessories</li> </ul>	Screw-type terminal	
type of connectable conductor cross-sections		
<ul> <li>solid with core end processing</li> </ul>	2x (0.5 0.75 mm²)	
<ul> <li>solid without core end processing</li> </ul>	2x (1.0 1.5 mm²)	
<ul> <li>finely stranded with core end processing</li> </ul>	2x (0.5 1.5 mm²)	
<ul> <li>finely stranded without core end processing</li> </ul>	2x (1,0 1,5 mm²)	
• for AWG cables	2x (18 14)	
tightening torque of the screws in the bracket	1 1.2 N⋅m	
tightening torque for auxiliary contacts with screw-type terminals	0.8 0.9 N·m	
Ambient conditions		
ambient temperature		
during operation	-25 +70 °C	
during storage	-40 +80 °C	
environmental category during operation according to IEC		
60721	3M6, 3S2, 3B2, 3C3, 3K6 (with relative air humidity of 10 95%, no condensation in operation permitted for all devices behind front panel)	
Installation/ mounting/ dimensions		
fastening method		
	Front plate mounting	
<ul> <li>of modules and accessories</li> </ul>	Front plate mounting	
of modules and accessories     height	Front plate mounting 40 mm	
height	40 mm	
height width shape of the installation opening	40 mm 30 mm	
height width shape of the installation opening mounting diameter	40 mm 30 mm round 22.3 mm	
height width shape of the installation opening mounting diameter positive tolerance of installation diameter	40 mm 30 mm round 22.3 mm 0.4 mm	
height width shape of the installation opening mounting diameter positive tolerance of installation diameter mounting height	40 mm 30 mm round 22.3 mm 0.4 mm 49.4 mm	
height width shape of the installation opening mounting diameter positive tolerance of installation diameter mounting height installation width	40 mm 30 mm round 22.3 mm 0.4 mm 49.4 mm 29.5 mm	
height width shape of the installation opening mounting diameter positive tolerance of installation diameter mounting height installation width installation depth	40 mm 30 mm round 22.3 mm 0.4 mm 49.4 mm	
height width shape of the installation opening mounting diameter positive tolerance of installation diameter mounting height installation width	40 mm 30 mm round 22.3 mm 0.4 mm 49.4 mm 29.5 mm	Declaration of Con-





Confirmation







**Declaration of Conformity** 

**Test Certificates** 

Marine / Shipping



Special Test Certificate

Type Test Certificates/Test Report







Marine / Shipping

other

Environment



Confirmation

Environmental Confirmations

## Further information

Siemens has decided to exit the Russian market (see here).

https://press.siemens.com/global/en/pressrelease/siemens-wind-down-russian-business

Siemens is working on the renewal of the current EAC certificates.

Please contact your local Siemens office on the status of validity of the EAC certification if you intend to import or offer to supply these products to an EAC relevant market (other than the sanctioned EAEU member states Russia or Belarus).

Information on the packaging

https://support.industry.siemens.com/cs/ww/en/view/109813875

Information- and Downloadcenter (Catalogs, Brochures,...)

https://www.siemens.com/ic10

Industry Mall (Online ordering system)

https://mall.industry.siemens.com/mall/en/en/Catalog/product?mlfb=3SU1150-4BF11-1FA0

Cax online generator

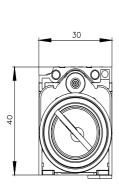
http://support.automation.siemens.com/WW/CAXorder/default.aspx?lang=en&mlfb=3SU1150-4BF11-1FA0

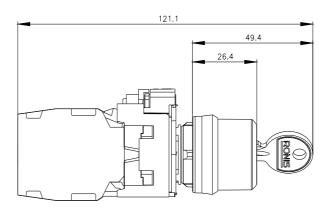
Service&Support (Manuals, Certificates, Characteristics, FAQs,...)

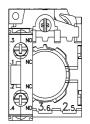
https://support.industry.siemens.com/cs/ww/en/ps/3SU1150-4BF11-1FA0

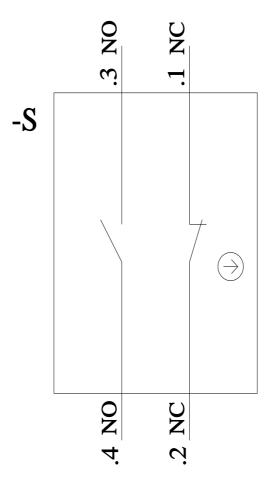
Image database (product images, 2D dimension drawings, 3D models, device circuit diagrams, EPLAN macros, ...)

http://www.automation.siemens.com/bilddb/cax\_de.aspx?mlfb=3SU1150-4BF11-1FA0&lang=en









last modified: 1/27/2022 🖸

