## Glass Passivated Bridge Rectifier





### Features:

- · Surge overload rating -40 amperes peak
- · Ideal for printed circuit board
- Reliable low cost construction utilizing molded plastic technique results in expensive product

### **Mechanical Data:**

Mounting Position : Any

Reverse Voltage : 50 to 800 Volts Forward Current : 1.5 Amperes

## **Maximum Ratings and Electrical Characteristics:**

Rating at 25°C ambient temperature unless otherwise specified. Single phase, half wave, 60Hz, resistive or inductive load. For capacitive load, derate current by 20%.

Characteristics	Symbol	W005G	W01G	W02G	W04G	W06G	W08G	Unit
Max. Recurrent Peak Reverse Voltage	VRRM	50	100	200	400	600	800	
Max. RMS Voltage	VRMS	35	70	140	280	420	560	V
Max. DC Blocking Voltage	VDC	50	100	200	400	600	800	
Max. Average Forward Rectified Current @ TA = 25°C	l(AV)	1.5						
Peak Forward Surge Current, 8.3ms Single Half Sine-wave Superimposed on Rated Load	Ігѕм	40					A	
I <sup>2</sup> t Rating for Fusing (t<8.3ms)	l <sup>2</sup> t	6.64					A <sup>2</sup> s	
Max. Forward Voltage Drop Per Element at 1.5A Peak	VF	1.1					V	
	lR	10 1					μA mA	
Operating Temperature Range	TJ	-55 to +150					°C	
Storage Temperature Range	Тѕтс							

#### Notes:

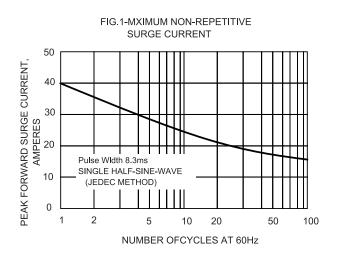
- 1. Measured with IF = 0.5A, IR = 1A, IRR = 0.25A.
- 2. Measured at 1MHz and applied reverse voltage of 4.0V DC
- 3. Thermal resistance junction to ambient
- 4. The typical data above is for reference only

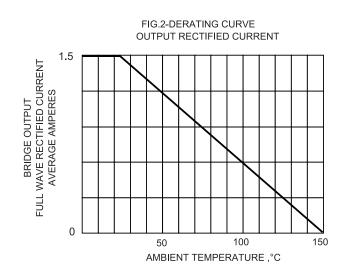


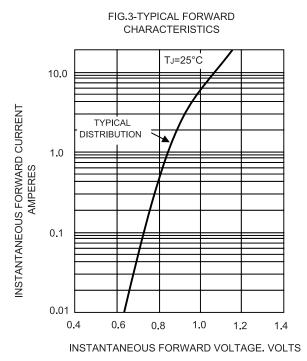
# Glass Passivated Bridge Rectifier

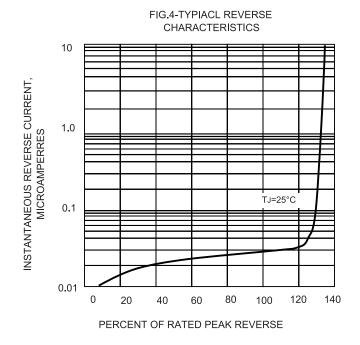


### **Ratings and Characteristic Curves**





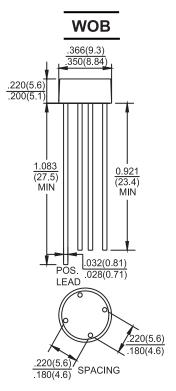




# Glass Passivated Bridge Rectifier



### **Dimensions:**



Dimensions: Inches (Millimetres)

### **Part Number Table**

Description	Part Number		
Glass Passivated Bridge Rectifier, 1.5A 100V	W01G		
Glass Passivated Bridge Rectifier, 1.5A 200V	W02G		
Glass Passivated Bridge Rectifier, 1.5A 400V	W04G		
Glass Passivated Bridge Rectifier, 1.5A 600V	W06G		
Glass Passivated Bridge Rectifier, 1.5A 800V	W08G		
Glass Passivated Bridge Rectifier, 1.5A 50V	W005G		

Important Notice: This data sheet and its contents (the "Information") belong to the members of the Premier Farnell group of companies (the "Group") or are licensed to it. No licence is granted for the use of it other than for information purposes in connection with the products to which it relates. No licence of any intellectual property rights is granted. The Information is subject to change without notice and replaces all data sheets previously supplied. The Information supplied is believed to be accurate but the Group assumes no responsibility for its accuracy or completeness, any error in or omission from it or for any use made of it. Users of this data sheet should check for themselves the Information and the suitability of the products for their purpose and not make any assumptions based on information included or omitted. Liability for loss or damage resulting from any reliance on the Information or use of it (including liability resulting from negligence or where the Group was aware of the possibility of such loss or damage arising) is excluded. This will not operate to limit or restrict the Group's liability for death or personal injury resulting from its negligence. Multicomp is the registered trademark of the Group. © Premier Farnell plc 2012.

www.element14.com www.farnell.com www.newark.com

