

Express recovery diode Reverse Voltage50V-600v Forward current-1A

Features

Glass passivated chip
High surge current capability
Ldeal for surface mounted applications

Low power loss, high efficiency

Plastic Case Material has UL Flammability

Mechanical Data

Package: SMA

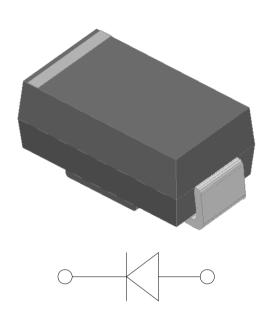
Terminals:Tin Plated leads, solderable per

Mil-STD-750 Method 2026

Polarity: As marked

Molding compound meets UL 94 V-0 flammability rating,

ROHS-compliant



Maximum Ratings (Ta=25°C Unless otherwise specified)

Tuno Number	CVMDOL		ES1					
Type Number	SYMBOL -	Α	В	D	G	J	Umit	
Maximum Recurrent Peak Reverse Voltage	V_{RRM}	50	100	200	400	600	V	
Maximum RMS Voltage	V_{RMS}	35	70	140	280	420	V	
Maximum DC Blocking Voltage	V_{DC}	50	100	200	400	600	V	
Maximum Average Forward Rectified Current at TL = 100 $^{\circ}$	IO _(AV)	1.0				Α		
Peak Forward Surge Current 8.3ms Single half-sine-wave superimposed on rated load(JEDEC Method) on rated		30.0					А	
Forward Surge Current (Non-repetitive) @1ms, square wave, 1 cycle, Tj=25℃	60.0					Α		
Current squared time @1ms≤t8.3≤ms Tj=25℃,Rating of per diode	l ² t	3.7				A^2S		
Maximum Forward Voltage at 1.0A DC			0.95 1.3 1.7		1.7	V		
Maximum Reverse Current TA = 25° C	IR	5.0					uA	
at Rated DC Blocking Voltage TA = 100 ℃		100.0					uA	
Maximum reverse recovery time			35.0				ns	
Typical Thermal Resistance Between junction and			65.0				°C/W	
Operating Junction Temperature Range			—55to+150				$^{\circ}$	
Storage Temperature Range	T _{STG}		55to+150					

FIG. 1MAXIMUM AVERAGE FORWARD CURRENT DERATING

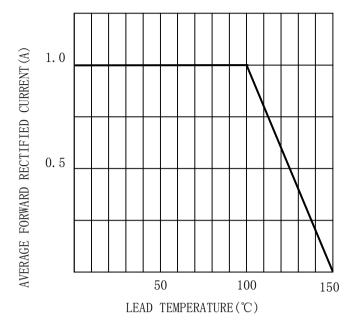


FIG. 2TYPICAL FORWARD CHARACTERISTICS

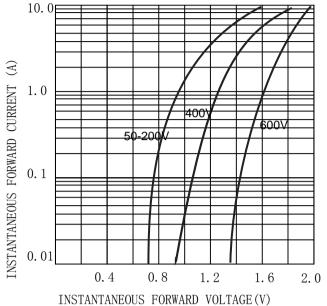


FIG. 3MAXIMUM NON-REPEITIVE SURGE CURRENT

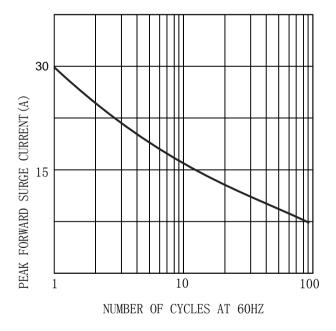
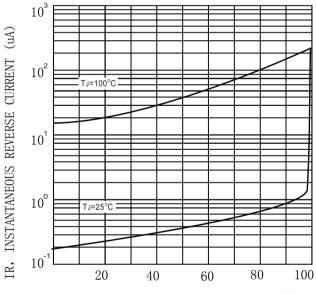


FIG. 4 TYPICAL REVERSE CHARACTERISTICS (per element)



PERCENT OF RATED PEAK REVERSE VOLTAGE (%)

MARKING INFORMATION



= Logo

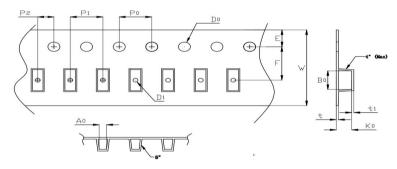
**** = Date Code Marking

ES1* = Marking Code

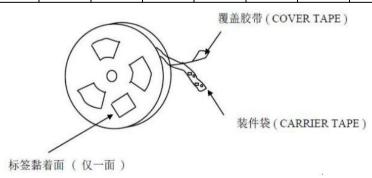
Print according to customer request

PACKING REQUIRMENTS

Carrier tape packing



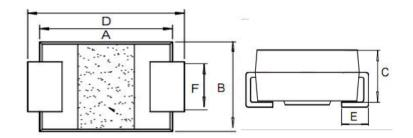
Specificati ons	Carrier tape type	Ao	Во	Ко	Ро	W	t	Exiplain
SMA	Anti-static	2.65± 0.10	5.20± 0.10	2.30± 0.10	4.00± 0.10	12.0± 0.10	0.20± 0.05	



DEVICE TYPE	Tape width		11"Reel		11"Reel			
		Q'TY/REEL (pcs)	BOX/CAR TOON	Q'TY/REEL (pcs)	Q'TY/REEL (pcs)	BOX/CAR TOON	Q'TY/REEL (pcs)	
SMA	12mm	5000	20	100000	5000	18	90000	

Outline Dimensions

SMA



SMA							
DIM	INC	HES	MM				
	MIN	MAX	MIN	MAX			
A	0. 16	0. 18	4.05	4.65			
В	0.09	0.11	2.4	2.8			
С	0.07	0.09	1.8	2. 3			
D	0. 18	0.21	4.67	5. 27			
Е	0.04	0.06	1	1.4			
F	0.05	0.06	1.2	1.6			



Important Statements and disclaimers.

Do not copy or modify file information without permission.

Xumao Micro reserves the right to modify this document and its products.

Specifications are available without prior notice. Customer shall 。 obtain and confirm the latest product information and specifications prior to final design, purchase or use.

Xumao Micro does not assume any implied warranties, including warranties of fitness for special purposes, non-infringement and merchantability.

The products shown here are not designed and licensed for demanding equipment at a level of reliability or for human life and any life-saving related applications or life-sustaining, such as medical devices, transportation equipment, aerospace machinery, and so on. Customers who use or sell these products for such applications do so at their own risk.

As Xumao Micro uses batch number as tracking benchmark, please provide batch number for tracking in case of exception.