Subminiature connectors



Product description M9 Female panel mount connector, Contacts: 2, unshielded, solder, IP40

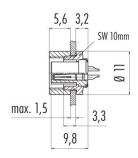
Area series 711
Part no. 09 0074 00 02

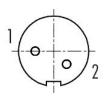
Illustration

Scale drawing

Contact arrangement (Plug-in side)







You can find the component part drawing and assembly instructions on the next page.

Technical data

General features

| Part no. | 09 0074 00 02 |
|---------------------------|-------------------------------|
| Connector design | Female panel mount connector |
| Version | Connector socket straight |
| Connector locking system | screw |
| Termination | solder |
| Degree of protection | IP40 |
| Cross-sectional area | 0.25 mm ² / AWG 24 |
| Temperature range from/to | -40 °C / 85 °C |
| Mechanical operation | > 500 Mating cycles |
| Weight (g) | 2.77 |
| Customs tariff number | 85369010 |
| Country of Origin | DE |

Electrical parameters

| Rated voltage | 125 V |
|---------------------------|-----------------------|
| Rated impulse voltage | 1500 V |
| Rated current | 4.0 A |
| Insulation resistance | $\geq 10^{10} \Omega$ |
| Pollution degree | 1 |
| Overvoltage category | II |
| Insulating material group | III |
| EMC compliance | unshielded |

Subminiature connectors



Product description M9 Female panel mount connector, Contacts: 2, unshielded, solder, IP40

Area series 711
Part no. 09 0074 00 02

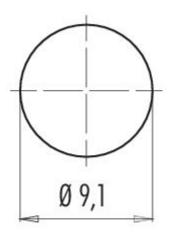
Material

| Contact body material | PA (UL94 V-0) |
|-----------------------|--------------------------------------|
| Contact material | CuSn (bronze) |
| Contact plating | Au (gold) |
| REACH SVHC | CAS 7439-92-1 (Lead) |
| SCIP number | 00c721ac-cc9c-4de9-9ef7-fc4ffad558a2 |

Classifications

| eCl@ss 11.1 | 27-44-01-09 |
|-------------|-------------|
| ETIM 9.0 | EC003569 |

Assembly instructions / Panel cut-out



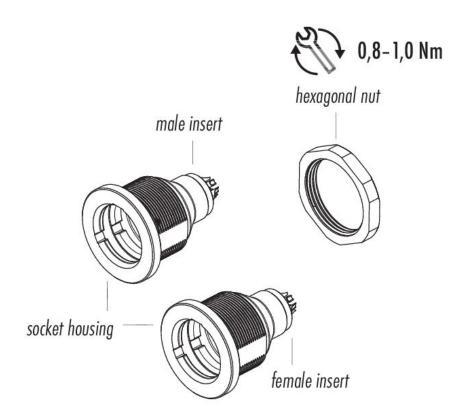
Subminiature connectors



Product description M9 Female panel mount connector, Contacts: 2, unshielded, solder, IP40

Area series 711
Part no. 09 0074 00 02

Component part drawing



Subminiature connectors



Product description M9 Female panel mount connector, Contacts: 2, unshielded, solder, IP40

Area series 711
Part no. 99 0074 00 02

Security notices

The connector must not be plugged or unplugged under load. Non-observance and improper use can result in personal injury.

The connectors have been developed for applications in plant engineering, control and electrical equipment construction. The user is responsible for checking whether the connectors can also be used in other areas of application.

Connectors which are used in circuits with voltages dangerous to the touch may only be installed and used by, or under the supervision of, persons with electrical engineering training, taking into account the applicable regulations and standards.

The user must take suitable safety precautions to ensure that the connector cannot be accidentally disconnected.

The plug connector is not suitable for mains voltages Please observe the pollution degree and the overvoltage category. For further information, please refer to the download center "Technical Information".