## **OKA/VKA Door Mounting Kit for VKA Switches**

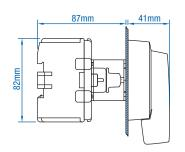


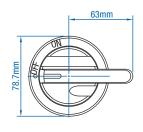
Designed for fast and easy assembly. Kit includes handle, shaft, mounting hardware and drill template; it does not include motor disconnect switch.

Environmental Rating (UL): UL Type 4X (IEC): IP66








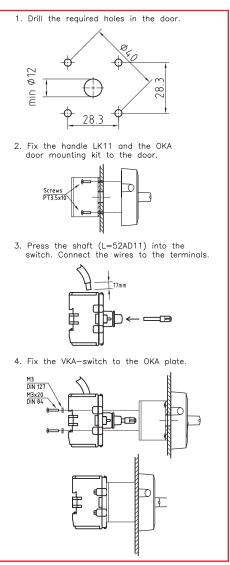


| Cat. No. (Black Handle) | Cat. No. (Yellow/Red Handle) | No. of aux. switches | For use with      |
|-------------------------|------------------------------|----------------------|-------------------|
| OKA/VKA 0.V             | OKA/VKA 0.VY/R               | 0                    | 3 Pole VKA switch |
| OKA/VKA 1.V             | OKA/VKA 1.VY/R               | 1                    | 3 Pole VKA switch |
| OKA/VKA 2.V             | OKA/VKA 2.VY/R               | 2                    | 3 Pole VKA switch |
| OKA/VKA4P 0.V           | OKA/VKA4P 0.VY/R             | 0                    | 4 Pole VKA switch |
| OKA/VKA4P 1.V           | OKA/VKA4P 1.VY/R             | 1                    | 4 Pole VKA switch |
| OKA/VKA4P 2.V           | OKA/VKA4P 2.VY/R             | 2                    | 4 Pole VKA switch |

## **Assembly Instructions**

Use the enclosed drill template to prepare the door for door mounting kit assembly. Discard the switch handle on the disconnect switch and follow illustration below.





Dimensions (to convert to inches multiply by 0.03937)