

CGS SM

TE Internal #: 5406514-1

Single Port, 1 x 1, Low Profile, RJ Type Jacks & Plugs, Standard Connector Contact Density, Jack, Inverted - Latch Up, CGS SM,

RJ25 Connectors


View on TE.com >



Connectors > Modular Jacks & Plugs > RJ25 Connectors











Port Configuration: Single Port
Port Matrix Configuration: 1 x 1

Connector Profile: Low

Modular Jacks & Plugs Products: RJ Type Jacks & Plugs

Connector Contact Density: Standard

Features

Product Type Features

Grounding Options	None
Connector Product Type	Connector Assembly
Connector System	Cable-to-Board
Connector & Contact Terminates To	Printed Circuit Board
Modular Jacks & Plugs Products	RJ Type Jacks & Plugs
Modular Connector Style	Jack

Configuration Features

Number of Positions	6
Port Configuration	Single Port
Port Matrix Configuration	1 x 1
Connector Contact Density	Standard
PCB Mount Orientation	Right Angle
Number of Loaded Positions	6

Body Features



Connector Profile	Low
Modular Jack Latch Orientation	Inverted - Latch Up
Contact Features	
Contact Underplating Material	Nickel
Contact Base Material	Copper Alloy
Contact Mating Area Plating Material	Gold
Contact Current Rating (Max)	1.5 A
PCB Contact Termination Area Plating Material	Tin
Termination Features	
Termination Method to PCB	Surface Mount
Mechanical Attachment	
Mating Alignment	Without
Connector Mounting Type	Board Mount
Panel Mount Feature	With
Housing Features	
Mating Entry Location	Side
Housing Color	Gray
Housing Material	High Temperature Thermoplastic
Centerline (Pitch)	1.02 mm[.04 in]
Dimensions	
Connector Height	12.95 mm[.51 in]
PCB Thickness (Recommended)	1.6 mm[.063 in]
Usage Conditions	
Operating Temperature Range	-40 – 70 °C[-40 – 158 °F]
Operation/Application	
Circuit Application	Signal
Shielded	No
Industry Standards	
Performance Category	Cat 3
UL Flammability Rating	UL 94V-0
Packaging Features	



Packaging Method	Tape Mounted on Reel
Packaging Quantity	600

Product Compliance

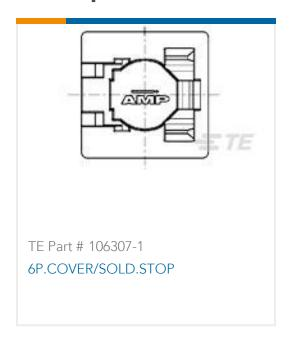
For compliance documentation, visit the product page on TE.com>

EU RoHS Directive 2011/65/EU	Compliant
EU ELV Directive 2000/53/EC	Compliant
China RoHS 2 Directive MIIT Order No 32, 2016	No Restricted Materials Above Threshold
EU REACH Regulation (EC) No. 1907/2006	Current ECHA Candidate List: JUNE 2024 (241) Candidate List Declared Against: JUNE 2024 (241) Does not contain REACH SVHC
Halogen Content	Not Low Halogen - contains Br or Cl > 900 ppm.
Solder Process Capability	Reflow solder capable to 245°C

Product Compliance Disclaimer

This information is provided based on reasonable inquiry of our suppliers and represents our current actual knowledge based on the information they provided. This information is subject to change. The part numbers that TE has identified as EU RoHS compliant have a maximum concentration of 0.1% by weight in homogenous materials for lead, hexavalent chromium, mercury, PBB, PBDE, DBP, BBP, DEHP, DIBP, and 0.01% for cadmium, or qualify for an exemption to these limits as defined in the Annexes of Directive 2011/65/EU (RoHS2). Finished electrical and electronic equipment products will be CE marked as required by Directive 2011/65/EU. Components may not be CE marked. Additionally, the part numbers that TE has identified as EU ELV compliant have a maximum concentration of 0.1% by weight in homogenous materials for lead, hexavalent chromium, and mercury, and 0.01% for cadmium, or qualify for an exemption to these limits as defined in the Annexes of Directive 2000/53/EC (ELV). Regarding the REACH Regulation, the information TE provides on SVHC in articles for this part number is based on the latest European Chemicals Agency (ECHA) 'Guidance on requirements for substances in articles' posted at this URL: https://echa.europa.eu/guidance-documents/guidance-on-reach

Compatible Parts



Also in the Series | CGS SM





Battery Holders(1)



Expanded Beam Fiber Optics(9)



LC Connectors(1)



RJ14 Connectors(1)



RJ22 Connectors(1)



RJ25 Connectors(1)



RJ45 Connectors(3)




SC Connectors(2)



Surface Mount Resistors(554)

Customers Also Bought



TE Part #3-641215-7 07P MTA100 HDR ASSY FL/ST 30AU




TE Part #5148057-5
ASSY,RECEPTACLE,EUROCARD,TYPE
C,LEAD-FRE



TE Part #8-215460-6 MICRO-MATCH FSID P



TE Part #8-215460-4 MICR-MATCH FSID P



TE Part #5-1879215-7 CPF 0402 17K4 0.1% 25PPM 1K RL



TE Part #171508-2
PIDG WIRE TERM, #8, 22-16 AWG



TE Part #532436-1 HDI PIN ASSY 4 ROW 100 POS



TE Part #2118709-2 1 PC STD SHIELD, CRS-32.00X32.00X6. 00MM





Documents

Product Drawings

MJ,RJ11,SMT,6/6,GRAY,22"REEL

English

CAD Files

Customer View Model

ENG_CVM_CVM_5406514-1_C.2d_dxf.zip

English

3D PDF

3D

Customer View Model

ENG_CVM_CVM_5406514-1_C.3d_igs.zip

English

Customer View Model

ENG_CVM_CVM_5406514-1_C.3d_stp.zip

English

By downloading the CAD file I accept and agree to the **Terms and Conditions** of use.

Datasheets & Catalog Pages

1-1773464-9_MODULAR_JACKS_SINGLE_PORT_PCB_MOUNT

English

Product Specifications

Application Specification

English