# Product datasheet Characteristics

# ATS22C32Q





## Main

Main	
Range of product	Altistart 22
Product or component type	Soft starter
Product destination	Asynchronous motors
Product specific application	Pumps and fans
Component name	ATS22
Phase	3 phases
[Us] rated supply voltage	230440 V - 1510 %
Motor power kW	160 kW 400 V 160 kW 440 V 90 kW 230 V
Factory setting current	285 A
Power dissipation in W	150 W for standard applications
Utilisation category	AC-53A
Type of start	Start with torque control (current limited to 3.5 In)
IcL starter rating	320 A connection in the motor supply line for standard applications
IP degree of protection	IP00

#### Complementary

Complementary	
Assembly style	With heat sink
Function available	Internal bypass
Supply voltage limits	195484 V
Supply frequency	5060 Hz - 1010 %
Network frequency	4566 Hz
Device connection	In the motor supply line To the motor delta terminals
[Uc] control circuit voltage	230 V -1510 % 50/60 Hz
Control circuit consumption	20 W
Discrete output number	2
Discrete output type	Relay outputs R1 230 V running, alarm, trip, stopped, not stopped, starting, ready C/O Relay outputs R2 230 V running, alarm, trip, stopped, not stopped, starting, ready C/O
Minimum switching current	100 mA 12 V DC relay outputs
Maximum switching current	5 A 250 V AC resistive 1 relay outputs 5 A 30 V DC resistive 1 relay outputs 2 A 250 V AC inductive 0.4 20 ms relay outputs 2 A 30 V DC inductive 7 ms relay outputs
Discrete input number	3
Discrete input type	Logic LI1, LI2, LI3 5 mA 4.3 kOhm
Discrete input voltage	24 V <= 30 V
Discrete input logic	Positive logic LI1, LI2, LI3 < 5 V and <= 2 mA > 11 V >= 5 mA
Output current	0.41 Icl adjustable
PTC probe input	750 Ohm
Communication port protocol	Modbus
Connector type	1 RJ45
Communication data link	Serial
Physical interface	RS485 multidrop
Transmission rate	4800, 9600 or 19200 bps
Installed device	31
Protection type	Thermal protection motor



	Phase failure line Thermal protection starter
Marking	CE
Type of cooling	Forced convection
Operating position	Vertical +/- 10 degree
Height	16.73 in (425 mm)
Width	8.11 in (206 mm)
Depth	11.77 in (299 mm)
Product weight	72.75 lb(US) (33 kg)
Power range	55100 kW at 200240 V 3 phases 110220 kW at 380440 V 3 phases
Motor starter type	Soft starter

## Environment

electromagnetic compatibility	Conducted and radiated emissions level A IEC 60947-4-2 Damped oscillating waves level 3 IEC 61000-4-12 Electrostatic discharge level 3 IEC 61000-4-2 Immunity to electrical transients level 4 IEC 61000-4-4 Immunity to radiated radio-electrical interference level 3 IEC 61000-4-3 Voltage/current impulse level 3 IEC 61000-4-5	
standards	EN/IEC 60947-4-2	
product certifications	CCC CSA C-Tick GOST UL	
vibration resistance	1 gn 13200 Hz EN/IEC 60068-2-6 1.5 mm 213 Hz EN/IEC 60068-2-6	
shock resistance	15 gn 11 ms EN/IEC 60068-2-27	
noise level	56 dB	
pollution degree	Level 2 IEC 60664-1	
relative humidity	095 % without condensation or dripping water EN/IEC 60068-2-3	
ambient air temperature for operation	14104 °F (-1040 °C) without derating > 104< 140 °F (> 40< 60 °C) with current derating 2.2 % per °C	
ambient air temperature for storage	-13158 °F (-2570 °C)	
operating altitude	<= 3280.84 ft (1000 m) without derating > 3280.84< 6561.68 ft (> 1000< 2000 m) with current derating of 2.2 % per additional 100 m	

# **Offer Sustainability**

Green Premium product	Green Premium product
Compliant - since 0939 - Schneider Electric declaration of conformity	Compliant - since 0939 - Schneider Electric declaration of conformity
Reference not containing SVHC above the threshold	Reference not containing SVHC above the threshold
Available	Available
Available	Available
WARNING: This product can expose you to chemicals including:	WARNING: This product can expose you to chemicals including:
Lead and lead compounds, which is known to the State of California to cause cancer and birth defects or other reproductive harm.	Lead and lead compounds, which is known to the State of California to cause cancer and birth defects or other reproductive harm.
Bisphenol A (BPA), which is known to the State of California to cause birth defects or other reproductive harm.	Bisphenol A (BPA), which is known to the State of California to cause birth defects or other reproductive harm.
For more information go to www.p65warnings.ca.gov	For more information go to www.p65warnings.ca.gov

#### Contractual warranty

Warranty period

18 months

## Frame Size D



#### Dimensions

#### mm ia. 157 6.2 4x Ø 9 4x Ø 0.35 299 11.8 2xM10 30 7.2 <u>8</u> 0 0 'a 13 0 8888 386 425 16.7 16.7 00 C 0 0 6x Ø 13,5 6x Ø 0.53 40 206 8 1

# Precautions

#### Standards

The Altistart 22 soft starter is compliant with pollution Degree 2 as defined in NEMA ICS1-1 or IEC 60664-1. For environment pollution degree 3, install the Altistart 22 soft starter inside a cabinet type 12 or IP54.

# HAZARD OF ELECTRIC SHOCK, EXPLOSION, OR ARC FLASH

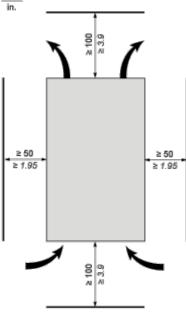
ATS22 soft starters are open devices and must be mounted in a suitable enclosure.

Failure to follow these instructions will result in death or serious injury.

#### **Air Circulation**

Leave sufficient free space to help the air required for cooling purposes to circulate from the bottom to the top of the unit.

\Lambda DANGER



#### Overheating

To avoid the soft starter to overheat, respect the following recommendations:

- Mount the Altistart 22 Soft Starter within ± 10° of vertical.
- Do not locate the Altistart 22 Soft Starter near heat radiating elements.
- Electrical current through the Altistart 22 Soft Starter will result in heat losses that must be dissipated into the ambient air immediately surrounding the soft starter. To help prevent a thermal fault, provide sufficient enclosure cooling and/or ventilation to limit the ambient temperature around the soft starter.
- If several soft starters are installed in a control panel, arrange them in a row. Do not stack soft starters. Heat generated from the



bottom soft starter can adversely affect the ambient temperature around the top soft starter.

# Wall mounted or Floor-standing Enclosure with IP 23 Degree of protection

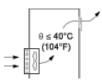
#### Introduction

To help proper air circulation in the soft starter, grilles and forced ventilation can be installed.

#### **Ventilation Grilles**



#### **Forced Ventilation Unit**



## **Power Terminal**

#### Bar Style



Power supply and output to motor	Bar	b	30 mm (1.18 in)
		а	5 mm (0.2 in)
		Bolt	M12 (0.47 in)
	Cable and protective cover	Size	2X150 mm²
		Gauge	2X250 MCM
		Protective cover	LA9F703
		Tightening torque	57 N.m
			498.75 lb.in

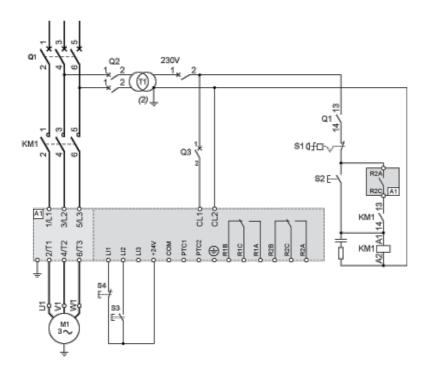
#### Power connections, minimum required wiring section

IEC cable	UL cable
mm² (Cu 70°C/158°F) (1)	AWG (Cu 75°C/167°F) (1)
185	2 X 3/0

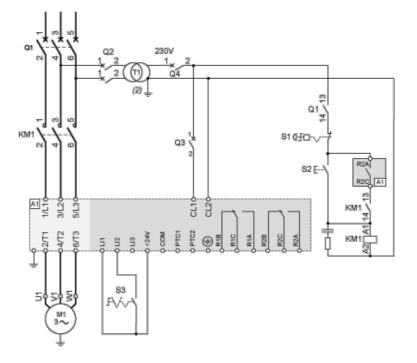
# 230 Vac control, logic Inputs (LI) 24 Vdc, 3-wire control

With Line Contactor, Freewheel or Controlled Stop





230 Vac control, logic Inputs (LI) 24 Vdc, 2-wire control, freewheel stop

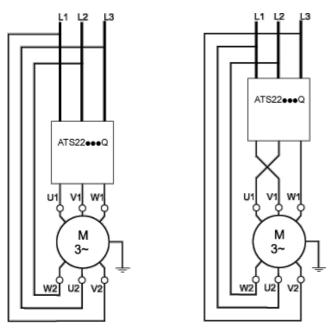


# Connection in the motor delta winding in series with each winding

# Wiring

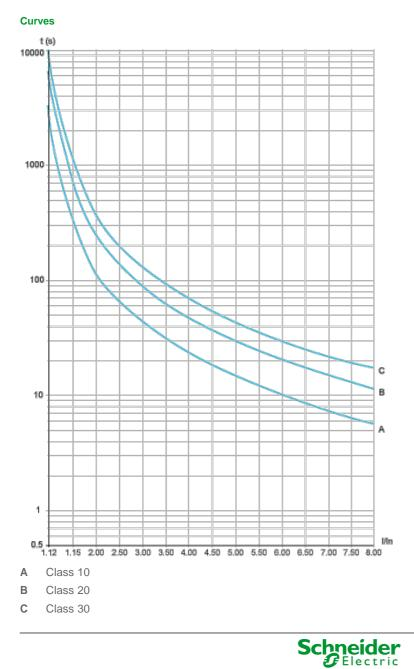
ATS22 soft starters connected to motors with the delta connections can be inserted in series in the motor windings. The following wiring requieres particular attention. It is documented in the Altistart 22 Soft start - soft stop unit user manual. Please contact Schneider Electric commercial organisation for further informations.





#### Example

A 400 V - 110 kW motor with a line current of 195 A (nominal current for the delta connection). The current in each winding is equal to 195/1.5 or 130 A. The rating is determined by selecting the soft starter with a permanent nominal current (ICL) just above this current.



#### **Motor Thermal Protection - Cold Curves**

6/8

#### Trip time for a Standard Application (Class 10)

3.5 ln 32 s

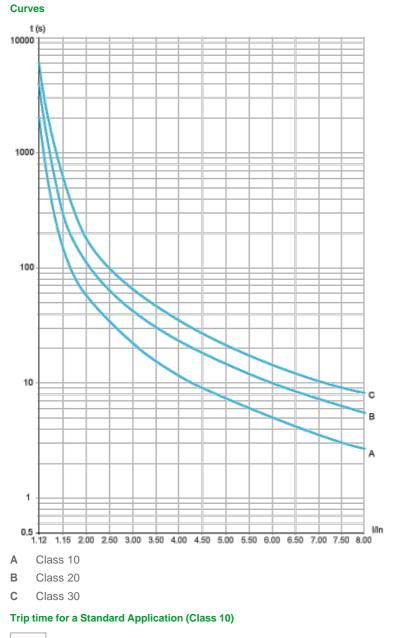
#### Trip time for a Severe Application (Class 20)

3.5 ln 63 s

#### Trip time for a Severe Application (Class 30)

3.5	In
95	s

# **Motor Thermal Protection - Warm Curves**



3.5	In
16	s

Trip time for a Severe Application (Class 20)



3.5	In
32	s

#### Trip time for a Severe Application (Class 30)

3.5 ln 48 s



# **Mouser Electronics**

Authorized Distributor

Click to View Pricing, Inventory, Delivery & Lifecycle Information:

Schneider Electric: ATS22C32Q