## Glass Passivated 3 Phase Bridge Rectifier





## **Features**

- · Glass passivated chip, high reliability
- · Low forward voltage drop
- Insulation voltage 2500V
- · Small size and light weight
- Small thermal resistance, high thermal conductivity, low temperature rise

## **Applications**

- · Power supply of DC equipment
- · Input rectifier for PWM converter
- · DC motor

## **Maximum Ratings And Electrical Characteristics**

Rating at 25°C ambient temperature unless otherwise specified. Single phase, half wave, 60Hz, resistive or inductive load. For capacitive load, derate current by 20%

Voltage Ratings							
Characteristics	Symbol	SGBJ2508	SGBJ2510	SGBJ2512	SGBJ2516	Unit	
Peak Repetitive Voltage	Vrrm	800	1000	1200	1600	V	
Peak Non-Repetitive Reverse Voltage	Vrsm	900	1100	1300	1700	V	
Forward Conduction							
Characteristics	Symbol	SGBJ25 Series			Unit		
Maximum Average Forward Rectified Current @Tc = 110°C	lf(AV)	25				A	
Peak Forward Surge Current t=8.3ms at 60Hz	IFSM	350					
I <sup>2</sup> t Rating for fusing	I <sup>2</sup> t	508			A <sup>2</sup> S		
Maximum Forward Voltage drop per element at 12.5A Peak	VF	1.1			V		
Reverse peak current VR=VRRM@TJ=25°C VR=VRRM@TJ=125°C	lr	5 3			μA mA		
RMS Isolation Voltage from Case to Lead	Viso	2500				V	
Typical Thermal Resistance (Note1)	Rejc	0.8			°C/W		
Mounting torque M3	Md	0.8			N.m		
Weight	Wt	10			g		
Thermal Characteristics							
Operating Temperature Range	TJ	-55 to +150			°C		
Storage Temperature Range	Tstg						

Notes: 1. Thermal resistance junction to case.

2. The typical data above is for reference only

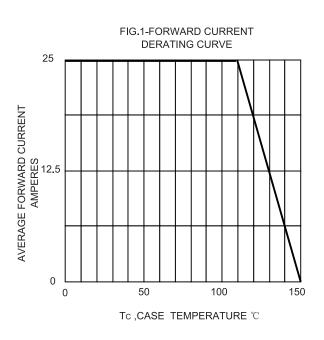
www.element14.com www.farnell.com www.newark.com

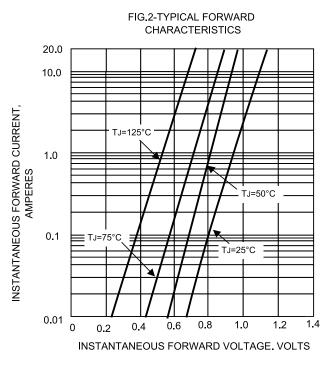


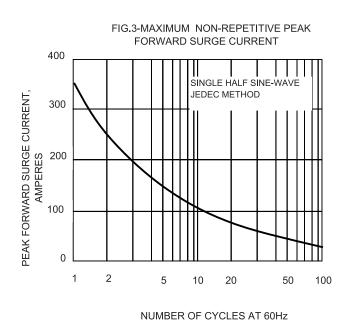
# Glass Passivated 3 Phase Bridge Rectifier

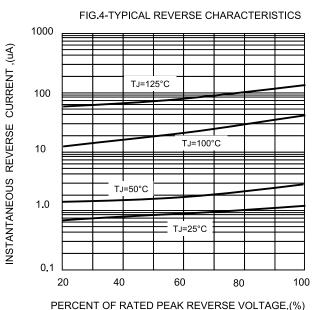


## **Rating and Characteristic Curves**









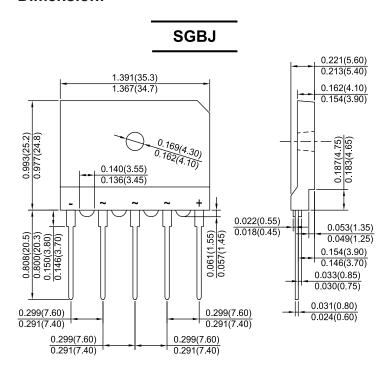
www.element14.com www.farnell.com www.newark.com



# Glass Passivated 3 Phase Bridge Rectifier



## **Dimension:**



Dimensions: Inches (Millimetres)

## **Part Number Table**

Description	Part Number	
Three Phase Bridge Flat Type 25A 800V SGBJ Package	SGBJ2508	
Three Phase Bridge Flat Type 25A 1000V SGBJ Package	SGBJ2510	
Three Phase Bridge Flat Type 25A 1200V SGBJ Package	SGBJ2512	
Three Phase Bridge Flat Type 25A 1600V SGBJ Package	SGBJ2516	

Important Notice: This data sheet and its contents (the "Information") belong to the members of the Premier Farnell group of companies (the "Group") or are licensed to it. No licence is granted for the use of it other than for information purposes in connection with the products to which it relates. No licence of any intellectual property rights is granted. The Information is subject to change without notice and replaces all data sheets previously supplied. The Information supplied is believed to be accurate but the Group assumes no responsibility for its accuracy or completeness, any error in or omission from it or for any use made of it. Users of this data sheet should check for themselves the Information and the suitability of the products for their purpose and not make any assumptions based on information included or omitted. Liability for loss or damage resulting from any reliance on the Information or use of it (including liability resulting from negligence or where the Group was aware of the possibility of such loss or damage arising) is excluded. This will not operate to limit or restrict the Group's liability for death or personal injury resulting from its negligence. Multicomp is the registered trademark of the Group. © Premier Farnell Limited 2016.

www.element14.com www.farnell.com www.newark.com

